# **METRON 05 S**

### **RELIABLE DETECTION OF ALL METALS:**

- **FERROUS**
- STAINLESS STEEL
- **ALUMINUM**
- COPPER
- BRASS

RELIABLE DETECTION OF FREE OR ENCAPSULATED CONTAMINANTS.



Version 09/18

SINGLE SURFACE METAL DETECTOR FOR INSTALLATION IN BELT CONVEYORS, VIBRATORY CHUTES, ... PREFER TO USE FOR LITTLE PRODUCT HEIGHT

### INDUSTRIES

- TEXTILE INDUSTRY
- QUARRY INDUSTRY
- TIMBER INDUSTRY
- RUBBER- AND PLASTIC
- RECYCLING INDUSTRY

#### APPLICATION

- PRODUCT INSPECTION
- MACHINERY PROTECTION, E.G.:
- CALENDARS
- GRINDERS, CRUSHERS, MILLS
- CHIPPERS
- AND MORE



GLOBAL. MAGNETIC. FORCE."

BUNTING

-----

And Address of the owner owne

. 5

THE REAL PROPERTY.

nini a nini a

The state of the second second

EC-CONFORMING DECLARATION

pinnerspi

## SCOPE OF DELIVERY

- DETECTOR HEAD
- ELECTRONICS MOUNTED IN A METAL CABINET
- CONNECTING CABLES
- INSTALLATION ACCESSORIES
- USER MANUAL INCL. INSTALLATION INSTRUCTIONS, WIRING DIAGRAM AND SPARE PARTS LIST IN SEVERAL LANGUAGES
- EG CONFORMITY DECLARATION

## **OPTIONAL EQUIPMENT**

- WARNING DEVICE
- REMOTE RESET DEVICE
- CONVEYOR CONTROLS
- VISUAL MARKERS
- REJECT SYSTEMS

- CONVEYOR REVERSE - .....
- INK JET SYSTEM

- BEACON - BUZZER

- BAG DROP SYSTEM

- BEACON WITH SIREN

- PUSHER SYSTEMS
- FLAP SYSTEMS
- CUT-OUT DEVICE
- .....
- CUSTOMIZED SOFTWARE SOLUTIONS
- POWER CONDITIONER

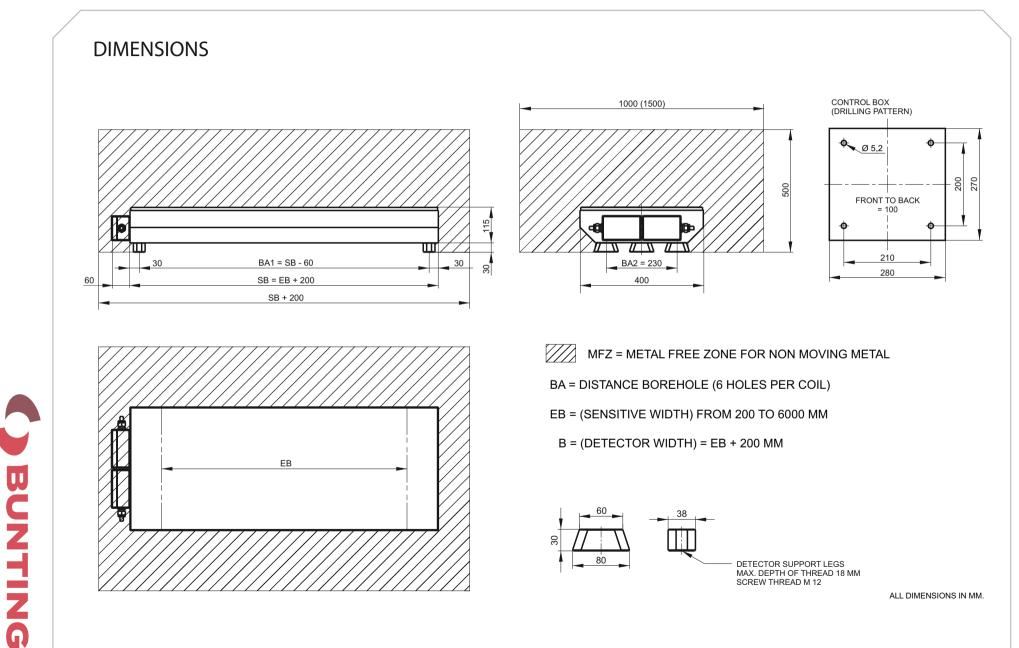
- SPECIAL CONTROL OPERATIONS - DATA TRANSFER
- MAGNETIC VOLTAGE STABILIZER
  - ELECTRONIC VOLTAGE STABILIZER
- TURN KEY SYSTEMS CONSISTING OF CONVEYOR DETECTOR REJECT

## SPECIAL VERSIONS

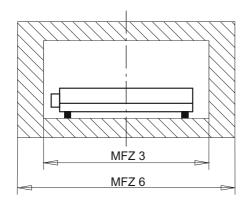
- DETECTOR HEAD AND CONTROL BOX IN STAINLESS STEEL
- EXPLOSION PROOF (PROTECTION TYPE IP 65)
- CUSTOM PAINT
- SPECIAL POWER SUPPLY
- HIGH TEMPERATURES
- ALUTRON-VERSION (NO FALSE TRIPPING BY METALLIC FILMS SUCH AS CUP LIDS, .....), PATENT-NO. 4342826
- NEUTRAL DELIVERY WITH INDIVIDUAL LABELING

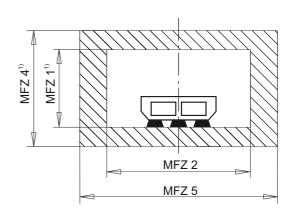






# METAL FREE ZONE (MFZ)







CALCULATING THE "METAL FREE ZONE" ...

FOR NON-MOVING METALS

MFZ 1 = 500 MM MFZ 2<sup>1)</sup> = 1000 MM MFZ 3 = B + 400 MM MFZ 4 = 1500 MM MFZ 5 <sup>1)</sup> = 1800 MM MFZ 6 = B + 1500 MM

FOR MOVING METALS

<sup>1)</sup> POSITION THE DETECTOR APERTURE IN THE MIDDLE OF THE "METAL FREE ZONE" FOR THE OTHER DIMENSIONS: POSITION THE DETECTOR SYMMETRICAL IN RELATION TO THE APERTURE.

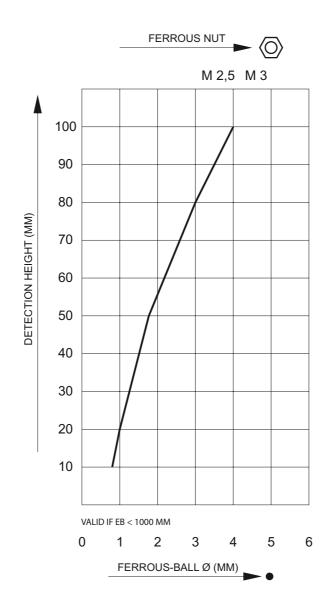
THE CALCULATED DIMENSIONS ARE TO BE TAKEN AS ORIENTATION VALUES (MINIMUM VALUES WHICH SHOULD BE EXCEEDED.) AND HAVE TO BE VERIFIED BY THE MANUFACTURER, DEPENDING ON THE PROJECT. MAKE THE "METAL FREE" ZONE AS LARGE AS POSSIBLE. "NON-MOVING" METALS ARE CONVEYOR FRAMES AND COIL SUPPORTS. (BUT NOT THE TRAVERSE CONNECTIONS BETWEEN SUCH EQUIPMENT!) MOVING METALS ARE DIVERTER AND DRIVE ROLLERS OR FOR EXAMPLE THE AXIS OF A REJECT PUSHER. PAY PARTICULAR ATTENTION TO MOVING GATES AND MACHINES OR MACHINE PARTS WHICH CHANGE THEIR DISTANCE TO THE METAL DETECTOR OR WHICH MOVE IN THE VICINITY OF THE APERTURE. IF THE METAL FREE ZONE CANNOT BE MAINTAINED DUE TO SPACE RESTRICTIONS FALSE REJECTS AND OR REDUCED SENSITIVITY CAN BE EXPECTED.

IN ADDITION, PLEASE OBSERVE OUR, HINTS FOR THE INSTALLATION OF SEARCH COILS".



## SENSITIVITY DIAGRAM

THE SENSITIVITY DEPENDS ON THE DISTANCE FROM THE SENSING SURFACE. THE SMALLER THE DISTANCE THE GREATER THE SENSITIVITY.



THE SENSITIVITY SHOWN IN THE ADJACENT DIAGRAM WERE ACHIEVED UNDER SIMULATED PROCESS CONDITIONS – POSSIBLE PRODUCT EFFECTS HAVE NOT BEEN CONSIDERED. IF YOU SEND US SOME PRODUCT SAMPLES, WE WOULD BE PLEASEDTO DO ATEST AND QUOTE THE BEST SENSITIVITY.

TO CALCULATE SENSITIVITY FOR OTHER METALS USE THE FOLLOWING MULTIPLICATION FACTOR.

VA (STAINLESS STEEL)= FE-BALL x 1 TO 2 (FACTOR DEPENDS ON THE METAL ALLOY)CU, ALU, BRASS,...= FE-BALL X 1.4 TO 1.6 (FACTOR DEPENDS ON THE METAL TYPE)



## **CONTROL UNIT AMD 05 (Version 5.2)**

ADVANTAGES THAT WILL CONVINCE YOU !

**SINGLE BOARD DESIGN** WITH BUILT IN REGULATED POWER SUPPLY FOR RELIABLE PERFORMANCE AND EASE OF SERVICE.

**<u>3-LEVEL PASSWORD PROTECTION</u>** WITH INTER-CHANGEABLE CODE NUMBERS.

**AUTO-SETUP-ROUTINE** WITH INTERFERENCE SIGNAL SUPPRESSION AND AUTOMATIC SENSITIVITY CALIBRATION.

**MULTI-FILTER SYSTEM** USING DIGITAL FILTRATION FOR MAXIMUM STABILITY IN HARSH ENVIRONMENTS.

AUTO-BALANCE AUTOMATICALLY DETECTS AND COMPENSATES FOR ANY CHANGES IN THE SIGNAL DURING NORMAL OPERATION. (E.G. TEM-PERATURE VARIATIONS)

**SELF MONITORING SYSTEM** ENSURES ALL IMPORTANT COMPO-NENTS ARE FUNCTIONING PROPERLY. IN CASE OF A FAULT, RELAY OUT-PUTS ARE AVAILABLE. FAULTS ARE DISPLAYED AS TEXT IN REAL TIME.

**NARROW DETECTION ZONE** PROVIDES AN ACCURATE LOCATION OF THE METALLIC PARTICLE IN THE DETECTION FIELD ALLOWING PRECISE SEPARATION.

TOUCHPAD CONTROLS MODERN DESIGN. RUGGED TOUCHSCREEN FOIL WITH ERGONOMIC CONTROLS.

**<u>4 BUTTON TOUCHPAD CONTROLS</u>** SUPPORTED BY EASY TO UNDERSTAND MENUS FAST ACCESS TO ALL OPERATING PARAMETERES. USER SELECTABLE DIALOG LANGUAGE.

**5-LINE BACK-LIT LCD DISPLAY** WITH METAL SIGNAL INDICATION. ADDITIONAL LED INDICATOR LAMPS ARE BUILT IN TO INDICATE METAL DETECTION OR FAULTS.

**METAL COUNTER** CAN BE DISPLAYED ON THE LCD SCREEN OR INTERFACED WITH A PRINTER OVER A SERIAL INTERFACE.

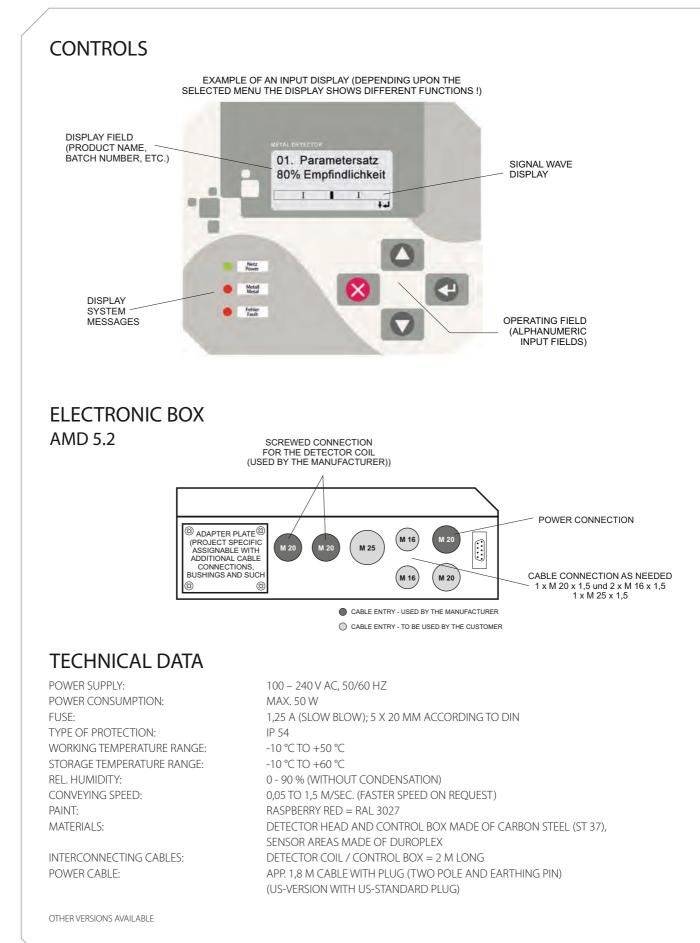


#### METAL DETECTOR NETWORK AND REMOTE SERVICE

EVERYTHING IS DO-ABLE! SEVERAL OPTIONAL SOFTWARE-PACKAGES ARE AVAILABLE. EXAMPLE: WITH THE BUILT-IN CAN-BUS-DATA PORT A NETWORK OF UP TO 125 METAL DETECTORS / SEPARATORS CAN BE OPERATED. THE UNITS CAN THEN BE REMOTE CONTROLLED AND OPERATED VIA A CENTRAL PC. ALSO REMOTE DIAGNOSIS, PARAMETER CHANGE AND SOFTWARE UPDATES VIA MODEM ARE POSSIBLE.

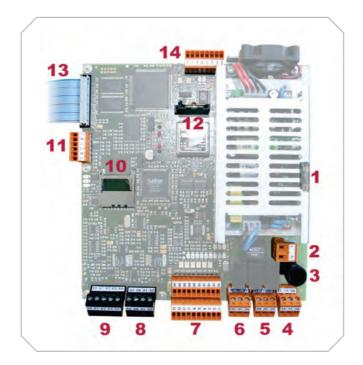
**SERIAL DATA PORT** FOR DIFFERENT TASKS. THE METAL DETECTOR IS EQUIPPED WITH 1 SERIAL DATA PORT (RS 232). HOWEVER THIS PORT IS RESERVED FOR FACTORY SERVICE ACCESS SUCH AS ADJUSTMENT DATA LOGGING, SOFTWARE UPDATES ETC.) AS AN OPTION, THIS DATA PORT MAY ALSO BE USED BY THE CLIENT (SWITCHABLE). IT CAN BE USED TO DRIVE A LOCAL OR CENTRAL PROTOCOL PRINTER. THE PROTOCOL LAYOUT CONFORMS TO ISO 9000 AND HACCP GUIDELINES. BI-DIRECTIONAL DATA COMMUNICATION WITH CUSTOMER'S SPS OR PC SYSTEMS IS AVAILABLE (OPTIONAL SOFTWARE PACKAGE).

**PRODUCT STORAGE MEMORY BACKUP** FOR UP TO 500 INDI-VIDUAL PRODUCTS. EACH PRODUCT HAS A COMPLETE SET OF ADJUST-MENT DATA ASSIGNED, SUCH AS SENSITIVITY, REJECT TIME ETC. THE DIS-PLAY OF TIME RELEVANT DATA IS IN REAL-TIME. INDIVIDUAL PRODUCT NAMES CAN BE STORED AS WELL. ACTIVE QUALITY ASSURANCE WITH SMD COMPONENTS SAVE NOT ONLY SPACE BUT ALSO ASSURE OPTIMUM QUALITY AND SAFETY FOR THE END USER. WITH AUTOMATED PLACEMENT COMPONENT ERRORS ARE ELIMINATED. IN ADDITION EACH CARD IS 100% TESTED AND ARTIFICIALLY AGED. ALL MESUTRONIC PRODUCTS ARE DEVELOPED UNDER DIN, EN AND UVV STANDARDS AND COMPLY WITH THE STRICT CE STANDARDS AS WEIL.





## LAYOUT AMD 05



- **1.** SPARE FUSE
- 2. POWER SUPPLY 100 240 VAC, 50/60 HZ
- 3. DEVICE FUSE 1,25 A (SLOW BLOW) 5 x 20 MM ACCORDING TO DIN
- **4.** RELAY 1 (SWITCHES NORMALLY ON METAL)

POTENTIAL FREE CONTACT FROM FACTORY (IF NOT REQUESTED OTHERWISE) RELAY 1 IS DESTINATED AS METAL-RELAY MAX. CONTACT LOAD: 250 V/3 A

5. RELAY 1 (SWITCHES NORMALLY ON OPERATION)

POTENTIAL FREE CONTACT ASIDE FROM THE OPTICAL DISPLAY A POTENTIAL FREE CONTACT IS AVAILABLE TO POLL THE UNIT CONDITION MAX. CONTACT LOAD: 250 V/3 A

 6. RELAY 3 (TO BE CONFIGURED BY THE MANUFACTURER)
POTENTIAL FREE CONTACT MAX. CONTACT LOAD: 250 V/3 A









## LAYOUT AMD 05

 SEVEN (7) FREE PROGRAMABLE INPUTS (24V DC) AND THREE (3) FREE PROGRAMABLE OUTPUTS (24V DC)

> In1 - INITIATOR / BUTTON "NORMAL POSITION" In2 - INITIATOR / BUTTON "EJECT POSITION" In3 - AIR PRESSURE MONITOR (PRESSURE SWITCH) In4 - INPUT LIGHT BARRIER In5 - POSITION SENSOR In6 - EXTERNAL RESET BUTTON In7 - NOT CONNECTED



THREE (3) FREE PROGRAMABLE OUTPUTS (24V DC) OUTPUTS (STANDARD LAYOUT) OUT 1 - 24 V OUTPUT METAL OUT 2 - 24 V OUTPUT READY OUT 3 - NOT CONNECTED

ADDITIONAL CONTACT POSSIBILITIES: LEVEL SENSORS AND MORE

MAX. LOAD FOR ALL INPUTS AND OUTPUTS I TOTAL S 300 MA CUMULATIVE!

- 8. CONNECTION SENDER (USED BY FACTORY)
- 9. CONNECTION RECEIVER (USED BY FACTORY)
- **10.** SLOT FOR SD MEMORY CARD
- **11.** CAN BUS DATA PORT
- **12.** BATTERY
- **13.** CONNECTION DISPLAY (USED BY FACTORY)
- **14.** SERIAL DATA PORT (USED BY FACTORY)



#### Service and Calibration

Bunting service engineers are available at short notice to service and calibrate our full range of detectors in the UK and overseas. Bunting offers 3 levels of protection designed to provide specific services to optimise the performance and lifespan of metal detection equipment

#### **Pro-Start**<sup>™</sup>

Pro-Start<sup>™</sup> commissioning coverage ensures that a metal detector performs to company expectations from its first day on the job. A factory-trained service technician will be on-site to verify the installation, calibrate the metal detector to achieve top performance and train personnel. Pro-Start includes a calibration label for the detector, a complimentary set of test pieces (specify size and type on purchase) and a detailed calibration record for company files. It also extends the original one-year factory warranty to two years and includes two years of phone-based technical support.

#### **Pro-Maintenance**<sup>™</sup>

Pro-Maintenance<sup>™</sup> keeps the metal detector operating like new, which is critical, considering the impact of poor performance on customer satisfaction and other consequences. It provides either annual (Gold plan) or biannual (Platinum plan) visits by factory-trained service technicians to service and calibrate the metal detector and ensure the system is running the latest accurate software. The Pro-Maintenance plan also includes significant parts and labour discounts on any needed spares and repair work, on-site training for personnel during service & calibration visits and two years of phone based technical support.



Burnt Meadow Road, Redditch, Worcestershire, UK, B98 9PA Tel: +44(0)1527 65858 E-Mail: sales.redditch@buntingmagnetics.com • www.mastermagnets.com